

A COMPLETE GUIDE TO MANAGING BUSINESS FINANCES

By: Andrew Thompson



Abstract

Effective financial management is the cornerstone of a successful business. This comprehensive guide explores the key principles and practices essential for managing business finances efficiently. It covers vital topics such as budgeting, cash flow management, financial planning, bookkeeping, tax obligations, and investment strategies. The guide also highlights the importance of financial reporting and analysis for informed decision-making and long-term growth. Whether you're a startup owner or an established entrepreneur, this resource provides practical tips and expert insights to help you gain control over your finances, minimize risks, and drive profitability.



1. Introduction

Managing business finances is more than just keeping track of income and expenses—it's about creating a stable foundation that supports growth, sustains operations, and prepares for the future. In today's dynamic and competitive marketplace, financial literacy and strategic planning are crucial for business survival and success.

Whether you're launching a new venture or running an established company, understanding the financial aspects of your business enables better decision-making, increased efficiency, and long-term sustainability. This guide is designed to walk you through the essential elements of business finance in Melbourne, from creating budgets and forecasting revenue to managing cash flow and navigating tax responsibilities.

Through practical advice, real-world examples, and actionable strategies, this guide empowers business owners to make informed financial choices, reduce uncertainty, and unlock opportunities for expansion and innovation. No matter your industry or level of experience, mastering your finances is key to achieving your business goals.

2. The Basics of Financing a Business



What Is Business Financing?

Most businesses inevitably require access to capital through business financing at some point in their operations. Even many large-cap companies routinely seek capital infusions to meet short-term obligations.

Finding a suitable funding model can be vitally important for small businesses. They may lose part of their companies or find themselves locked into repayment terms that impair their growth for many years into the future if they take money from the wrong source.

What Is Debt Financing?

Debt financing for a business comes from a bank or other lending institution. Private investors can offer debt financing as well but this is unusual. The bank will check your personal credit when you apply for business financing if your business is in the early stages of development.

They'll check other sources for businesses that have a more complicated corporate structure or have been in existence for an extended period. The Dun & Bradstreet (D&B) file is one of the most important sources of information on the credit history of a business.

The bank will also likely examine your books and complete other due diligence before agreeing to lend you any funds. Make sure all your business records in Melbourne are complete and organized before applying.

The bank will set up payment terms including interest and send the money to the business bank account you specify if it approves your loan request.

Advantages of debt financing

Financing your business through debt has several advantages:

The lending institution has no control over how you run your company and it has no ownership.

Your relationship with the lender ends when you pay back the loan. This is especially important as your business becomes more valuable.

The interest you pay on debt financing is tax deductible as a business expense.2

The monthly payment as well as the breakdown of the payments is a known expense that can be accurately included in your forecasting models.

Disadvantages of debt financing

Debt financing for your business does come with some disadvantages:

Adding a debt payment to your monthly expenses assumes that you'll always have the capital inflow to meet all business expenses including the debt payment. This may not always be the case for small or early-stage companies.

Small business lending can be slowed substantially during recessions. It can be difficult to receive debt financing in tough economic times.

What Is Equity Financing?

Equity financing comes from investors who are referred to as venture capitalists or angel investors.

A venture capitalist is usually a firm rather than a single individual. The firm has partners, teams of lawyers, accountants, and investment advisors who perform due diligence on

potential investments. Venture capital firms often deal in significant investments so the process is slow and the financing is often complex.

Angel investors are generally wealthy individuals who want to invest a smaller amount of money into a single product instead of building a business. An ideal candidate for an angel investor would be a software developer who needs a capital infusion to fund product development. Angel investors typically move fast and want simple terms.

Advantages of equity financing



Funding your business with funds from investors has several advantages:

You don't have to pay back the money. Your investors aren't creditors if your business enters bankruptcy. They're partial owners in your company so their money is lost along with your company.

You don't have to make monthly payments so there's often more liquid cash on hand for operating expenses.

Investors understand that it takes time to build a business in Melbourne. You get the money you need with equity financing without the pressure of your product or company being required to thrive within a short period.

Disadvantages of equity financing

There are several disadvantages to equity financing as well:

It involves giving up ownership of a portion of your company. The more significant and riskier the investment, the more of a stake the investor will want. You might have to give up 50% ownership. They'll take 50% or more of your profits indefinitely as a partner unless you later construct a deal to buy the investor's stake.

You'll be required to consult with your investors before making any business decisions. You have a boss now if an investor has more than 50% ownership of your company.

3. Ways To Manage Cash Flow In Your Business



Managing cash flow is one of the biggest challenges facing small business owners. Cash flow management refers to the process of tracking the inflows and outflows of cash to maintain positive cash balances. In business, cash flow is the lifeblood of financial health and success. Small business owners need to clearly understand their cash flow and implement strategies to manage it effectively.

Running out of cash can have dire consequences, and it can lead to missed payroll, unpaid bills, and a damaged reputation. As a professional, it is essential to understand the gravity of the situation and take steps to prevent it from happening.

Let's explore seven smart ways to manage cash flow in your small business:

1. Forecast cash flow

A cash flow forecast outlines the projected cash inflows and outflows for your business over a specific period, typically a month or a quarter. By creating and maintaining a cash flow forecast, you can gain insight into your business's cash requirements and identify times when cash balances may run low. A cash flow forecast helps you be proactive, anticipate cash shortfalls, and make informed financial decisions.

2. Offer payment incentives to clients

Establish clear payment terms and communicate them to customers upfront. Offer incentives for early payments or charge late fees for delinquent payments. Consider requiring a deposit or partial payment upfront, especially for large projects. These incentives can help you maintain a steady cash flow and prevent cash shortages.

3. Manage inventory

One of the biggest cash flow drains for small businesses can be excess inventory. Monitor your inventory levels regularly and implement an inventory management system to avoid overstocking. Consider negotiating better prices or discounts with suppliers for bulk purchases. Offering specials or promotions to move slow-moving inventory can free up cash flow.

4. Manage expenses

Controlling expenses is essential for managing cash flow. Review your expenses regularly and look for opportunities to reduce costs without sacrificing quality. Evaluate your vendor relationships and negotiate better deals or payment terms. Look for ways to streamline operations and automate processes where possible. Eliminate unnecessary expenses and closely monitor variable expenses, especially during slow sales periods.

5. Use technology

Technology can be a powerful tool for managing cash flow in your small business. Consider implementing a cloud-based accounting system to track income and expenses automatically. Use digital invoicing and payment processing tools to speed up the payment process and reduce the risk of errors. Implement mobile payment solutions to make it easier for

customers to pay on the go. These tools can help you manage cash flow more efficiently and effectively.

6. Keep a cash reserve

A cash reserve provides financial security for your business during leaner times. A cash reserve allows you to weather these storms and keep operations running smoothly without incurring debt or making rushed decisions. A cash reserve is an investment in a business's long-term success and helps ensure its future stability.

7. Review your pricing strategy

It's important to regularly evaluate your pricing strategy to ensure that you are charging enough to remain profitable while remaining competitive in your industry. By finding the right balance, you can increase your cash flow, sustain your business, and continue to provide value to your customers.

The bottom line is effective cash flow management is critical for the long-term success of your small business. By implementing these strategies, you can gain control over your cash flow and ensure financial stability. By staying on top of your cash flow, you can make informed financial decisions and set your small business up for success.

4. Business Accounting Basics



Bookkeeping, like accounting, is one of the necessary evils of running a business. Despite what many may think, those two terms refer to different processes. Bookkeeping, as it will be discussed here, refers to simply collecting records of expenses and revenues, and then posting those transactions to a general ledger. Accounting is the process that follows bookkeeping, and involves converting the information in the ledger into useful business metrics and reports. Luckily, bookkeeping is the simpler of the two, and can be learned by following the simple steps below.

Establishing a System

Decide what type of system to use. The most important part of bookkeeping is being consistent. You don't want to lose receipts, forget to record transactions, or record the same transaction twice, as this could cause a misrepresentation of your business's financial health.

Use accounting software. The simplest way to ensure that your transactions are recorded reliably is to invest in an accounting program like QuickBooks, FreshBooks, or Expensify. These will take a lot of the guesswork out of recording different types of transactions and present your information clearly. Many of these programs are available for free or on as a free trial for a limited time.

Use a spreadsheet. For a more manual system, try setting up a spreadsheet to record transactions. This can be done either manually, with physical transaction journals, or on the computer with a spreadsheet program.

Be consistent. For any system you use, be sure to enter your transaction data on a regular basis and in the same way each time. This is to be sure that transactions are not overlooked and that you have the most up to date picture of your business's financial health in Melbourne.

Recording Transactions Properly

Use the same accounting method for all entries. The two types of accounting are the cash and accrual accounting methods. In essence, the cash method records transactions when actual cash changes hands, like when a customer pays for an item or when you pay for an expense. The accrual method, however, accounts for transactions when that transaction occurs, for example when expenses are incurred or when a customers buys an item (but not necessarily when money changes hands for the transaction). Which method you choose will depend on your own goals and business strategies.

Compare the two accounting methods. The cash method of accounting is more commonly used in small businesses because it gives an accurate representation of the cash balance of the company. As the business grows, however, it may become less important to know the exact cash balance of the company and focus instead on its current health. This is where the

accrual method comes in. By tracking expenses when they occur and revenues when they are earned, rather than paid for, the accrual method negates the effects of payment delays in determining the financial health of the company.

Decide on which method to use. Legally, a company may choose either accounting method as long that company has less than \$5 million in revenue each year or, if it sells products to the public, has less than \$1 million in gross receipts (all revenues). Any company with revenues over those levels is required, by law, to use the accrual method.

Use double-entry bookkeeping. Many small businesses make the mistake of using single-entry bookkeeping. That is, they only record transactions as movements of money to or from a single account. However, every business transaction takes place in at least two accounts, and must be recorded as such for accuracy. This is called double-entry bookkeeping.

Record transactions in journals. At first, transactions need only be entered into daily or weekly journals, depending on your transaction volume. These entries will include information on the transaction, including the buyer/seller, amount, date, and type of transaction. Later, this information will be categorized and added to the ledger. However, for now it is only important to record the information for later use.

Posting Transactions to a Ledger



Separate transactions into accounts. The best way to track your transactions is to separate them into different accounts within the ledger. By starting out with set accounts and adding

or subtracting from them with each transaction, you gain a clearer picture of where money is coming in and going. These accounts can be as generic as sales or as specific certain types of inventory.

Post transactions regularly. How often you post transaction to the ledger from the journals will depend on your transaction volume. It can be daily, weekly, or even monthly. However, this should be done consistently to ensure that you are not suddenly overwhelmed with work at the end of an accounting period. Again, accounting software will help you stay upto-date on these processes.

Analyze your ledger accounts. Ledger accounts are mainly useful for quantifying the financial health of the company. While true financial reports are best left to professional accountants, anyone can compare ledger accounts to create simple comparisons or reports. For example, compare sales to expenses to get a general idea of how your company has fared recently. Obviously, if sales are higher than expenses, you are making a profit. For more complex reports, turn to an accountant or accounting program.

4.1. Common Bookkeeping Terms Entrepreneurs Must Know



Entrepreneurs taking up the responsibility for the first time must deal with many surprises. One of the most significant ones is that they need to make sense of the financial data the bookkeepers offer them. Although the professionals offer valuable insights and make the

reports comprehensible, the business owner must have some financial understanding to absorb the information.

Financial literacy is a must-have skill for business owners because it helps them make decisions that do not affect their profitability. They should be able to read the financial reports and identify the patterns to know how their venture is performing and how it can be improved. So, here is a list of the common bookkeeping terms every entrepreneur must know. It will eliminate the chances of misunderstanding and confusion.

Here are the most common bookkeeping terms every entrepreneur must know:

1. Accounts Payable

It is the money owed to suppliers for stock and equipment bought for the business. They are short-term unpaid bills and are known as liability or debt.

2. Accounts Receivable

It is the money that the customers owe to the business for the products and services bought from it. They are mentioned as assets in the balance sheet.

3. Accrual Accounting

The accrual accounting system wherein the transactions are recorded when they occur rather than waiting for the cash to be credited to the account.

4. Assets

Tangible and intangible items owned by the business are known as assets, such as commercial property, vehicles, equipment, goodwill and intellectual property.

5. Balance Sheet

It is a financial statement that provides a list of assets, liabilities and equity of the business in a given period.

6. BAS Activity Statement

Businesses registered for Goods and Services Tax have to lodge the statement to report on taxes and make the payments.

7. Bank Reconciliation

It is a common practice undertaken by bookkeepers in Melbourne and requires comparing bank statements with financial records to identify errors.

8. Break-Even Point

It is the point where the income generated by the business equals its expenses.

9. Capital Gains

It is the profit made on selling assets owned by the business in Melbourne.

10. Cash Flow

It is used to measure the amount of cash coming in and going out of the business.

11. Cost of Goods Sold

It is the total cost of producing and selling the goods.

12. Credit



A credit is offered to the customer when they agree to pay for the bought goods at a later date.

13. Debit

An entry made by Melbourne bookkeepers in the balance sheet that increases assets or decreases liabilities.

14. Depreciation

The decline in the value of assets owned by the business is the depreciation of assets.

15. Dividends

The payment made to shareholders from the income the business generates is known as dividends.

16. Double-Entry Bookkeeping

It is a bookkeeping method that records every transaction in two accounts – credit and debit.

17. Equity

It provides the financial standing of the business and is calculated by subtracting liabilities from assets.

18. Fringe Benefits

It is the non-monetary perk offered by the employer to employees, such as a company vehicle or mobile phone.

19. Liability

It is the amount owed by the business, such as unpaid invoices and loans.

20. Line of Credit

It is a loan agreement with the bank that allows the business owner to borrow money every year up to a limit.

21. Liquidation

It is the closing down of the business by selling its assets to pay off its debts.

22. Margin

It is the difference between the selling price and the cost price of the goods sold by the business.

23. Pay As You Go (PAYG) Withholding

Employers withhold tax from the payments made to the employees and send it to the ATO, which labels it as PAYG Withholding.

24. Petty Cash

It is the cash used by the business for insignificant expenses like coffee.

25. Profit and Loss Statement

It is a financial statement prepared by bookkeepers in Melbourne that provides a list of all the costs, expenses and revenues generated by the business. It is also known as the income statement.

26. Receipt

A receipt is a document that proves the purchase of a product by the customer.

27. Return on Investment

It is the net profit generated through an investment.

28. Revenue

It is the amount of capital generated through business operations over a specific period. It is mentioned in the income statement by Melbourne bookkeepers.

29. Single-Entry Bookkeeping

It is a cash-based bookkeeping method that involves recording the transaction only once in the journal.

30. Superannuation

Superannuation or super is a savings program for employees to create a retirement fund with the help of regular payments made by the employer during their tenure in the organisation.

31. Tax Invoice

It is required for claiming GST credits and is prepared to showcase the inclusion of GST in the cost of goods sold to customers.


32. Turnover

It is the gross revenue and is represented as the total amount generated through sales during a specific period.

33. Variable Cost

It is the cost that keeps changing based on the number of goods sold and their demand in the marketplace.

5. Elements of a Successful Financial Plan for a Business



Many small businesses lack a complete, well-thought-out financial plan — even though evidence shows one is essential for long-term success and growth. A business financial plan can help an organization better manage cash flow, guide investment and financing decisions, and take advantage of growth opportunities with confidence. We'll explain nine elements of a solid business financial plan. We'll also share tips for writing a comprehensive plan to guide and nurture your company's financial health.

What is a business financial plan, and why is it important?

A business financial plan is an overview of an organization's financial situation and a forward-looking growth projection. It can help you manage cash flow and accounts for months when revenue might be lower than expected. It also helps you plan for taxes and create a business budget that accounts for daily and monthly expenses.

A financial plan helps business leaders make informed decisions about purchases, debt, hiring, expense control and overall operations for the year ahead. It's particularly important

if a business owner is looking to sell, attract investors or enter a partnership with another business.

However, perhaps the most crucial benefit of a financial plan is helping you focus on your business's long-term growth. It allows you to look beyond your company's day-to-day activities and avoid losing sight of your goals. Focusing on your long-term vision ensures you prioritize your financial resources.

9 components of a successful financial plan for business

Your unique business financial plan may differ by industry and business type. However, all businesses should include the following nine components.

1. Sales forecasting.

Sales forecasting is a crucial element of your business financial plan in Melbourne. A sales forecast estimates how much of a product or service a business will sell in the next week, month, quarter or year.

Sales forecasting can help you identify patterns in your sales cycles and better understand — and improve — your business. For example, a seasonal business can use sales forecasting to inform strategies for improving off-season sales and becoming a year-round venture. Another business might use sales forecasting to understand how factors like the weather or the economy influence sales fluctuations and prepare more effectively.

This knowledge is invaluable as you plan marketing initiatives. Additionally, sales forecasting can be the foundation of your business growth plan and goals. For instance, you could aim to improve your sales by 10 percent over each previous period.

2. Expense outlay.


Your financial plan should include an accounting of all regular expenses, expected future expenses and associated expenses.

Regular expenses: Regular expenses are your business's current ongoing costs; this includes operational and overhead costs such as rent, utilities and payroll. They also include standard yearly business activities, such as conference attendance, advertising and marketing, and the office holiday party. It's advisable to distinguish essential expenses from expenses that can be reduced or eliminated if needed.

Expected future expenses: Expected future expenses are known future costs, such as tax rate increases, minimum wage increases or maintenance needs. You should also consider unexpected future expenses, such as damage to your business caused by fire, flood or other unexpected disasters (and costs for disaster preparedness).

Associated expenses: Associated expenses are the estimated costs of various initiatives, such as hiring new employees, investing in employee training, expanding your delivery area and opening another business location. An accurate estimate of associated expenses helps you properly manage growth and prevents your business from exceeding your cost capabilities. As with expected future expenses, understanding how much capital is required to accomplish various growth goals helps you make the right decision about financing options.

3. Statement of financial position (assets and liabilities).



Business assets and liabilities are the foundation of your company's balance sheet and the primary determinants of your business's net worth. Tracking assets and liabilities allows you to maximize your business's potential value.

Small businesses frequently undervalue their assets (such as machinery, property or inventory) and fail to properly account for outstanding bills. Your balance sheet offers a deeper view of your business's health than does a profit-and-loss statement or a cash flow report.

4. Cash flow projection.

You should be able to predict your cash flow on a monthly, quarterly and annual basis.

Projecting cash flow for the entire year allows you to anticipate financial struggles or challenges. It can also help you identify a cash flow problem before it harms your business.

You can set the most appropriate payment terms — such as how much you charge a customer upfront or how many days after invoicing you expect payment.

A cash flow projection reveals how much money will remain at the end of each month, allowing you to plan for expansion or other investments. It also helps you budget. For example, you can spend less during one month to meet the anticipated cash needs of another month.

5. Break-even analysis.

A break-even analysis evaluates fixed costs relative to the profit earned by each additional unit you produce and sell. This analysis is essential to understanding your business's revenue and potential costs vs. profits of expansion or growth.

Having your expenses fully fleshed out, as described above, makes your break-even analysis even more accurate and useful, allowing you to:

Determine pricing (set a price that gives you a comfortable margin over your expenses while allowing your business to remain competitive).

Understand how many units you must sell at specific prices to cover costs.

6. Operations plan.

To run your business efficiently, you must craft a detailed overview of your operational needs. You can make more informed decisions for your business's growth and efficiency when you:

Understand what roles are required to operate your business at various output volumes.

How much output or work each employee can handle.

The costs of each stage of your supply chain.

Tightly controlling expenses — such as payroll or supply chain costs — relative to growth is essential. An operations plan can also help determine if there is room to optimize operations or supply chains through automation, new technology or superior vendors.


Focusing on profit margins is also essential for many businesses in Melbourne. For example, credit card processing fees can take a big bite out of your bottom line. Managing these costs can make the difference between turning a profit or going into the red.

7. Funding plan.

Your financial plan will include a funding plan. While some business owners bootstrap their companies out of their own pockets, many others will require funding. In your funding plan, you must consider whether to use debt or equity financing and outline the reasons for your decision. If you decide to take on debt, ensure you understand the process of applying for a business loan. loans are especially prized for their low interest rates and long repayment periods.

Equity financing involves finding business investors. In exchange for funding your company, investors will take an ownership stake in the business. It's crucial to know how to present your idea to investors to maximize your chances of a successful pitch.

8. Investment analysis.



An investment analysis looks at industry trends, investment opportunities, and resource allocation to ensure funds are spent wisely and effectively. For instance, determining which projects will yield the highest return on investment (ROI) is crucial for long-term success. Acquiring customers is especially important for growing your business. So, for example, it's essential to measure the ROI of digital marketing campaigns to maximize limited investment funds. By incorporating investment analysis into your financial plan, you can make informed decisions that drive growth and profitability.

9. Risk management plan.

While it's essential to plan for success, it's also crucial to identify financial risks and develop mitigation strategies. Does your industry tend to move through cycles of boom and bust? Is there an elevated risk of litigation? Does your business face potential disruption from weather-related events? Ensure you create contingency plans for potential financial setbacks and secure appropriate insurance.

Conclusion

Mastering business finance is not a one-time task—it's an ongoing process that evolves with your business. By implementing sound financial practices, maintaining accurate records, and regularly evaluating your financial performance, you set your business up for long-term success and resilience.

This guide has provided you with the foundational tools and strategies to effectively manage your business finances, from budgeting and cash flow management to tax compliance and financial analysis. With consistent effort, strategic planning, and a proactive mindset, you can make informed decisions that drive growth, enhance profitability, and safeguard your business against financial challenges.

Remember, financial management isn't just about numbers—it's about building a sustainable future for your business. Stay informed, seek expert guidance when needed, and continue refining your approach as your business grows.

References:

The Basics of Financing a Business | Investopedia, Retrieved 11 April 2025, from

https://www.investopedia.com/articles/pf/13/business-financing-primer.asp

Smart Ways To Manage Cash Flow In Your Small Business | Forbes, Retrieved 11 April 2025, from

https://www.forbes.com/sites/melissahouston/2023/04/25/7-smart-ways-to-manage-cash-flow-in-your-small-business/

Bookkeeping 101: A Business's Guide to the Basics | Wiki How, Retrieved 11 April 2025, from

https://www.wikihow.com/Bookkeep

Common Bookkeeping Terms Entrepreneurs Must Know | AGI Bookkeeping, Retrieved 11 April 2025, from

know/ Elements of a Successful Financial Plan for a Small Business Business, Retrieved 11 April 2025, from https://www.business.com/articles/6-elements-of-successful-financial-plan/											